

Tom Corbett, Governor | Ronald J. Tomalis, Secretary of Education

www.education.state.pa.us

# Pennsylvania System of School Assessment-Modified:

Reading and Science
Performance Level Descriptors
and
Cut Scores

May 2011



Tom Corbett, Governor | Ronald J. Tomalis, Secretary of Education

www.education.state.pa.us

# STATE BOARD REVIEW

#### **Topic**

- PSSA-M Reading and Science
  - Performance Level Descriptors (PLDs)
  - Cut scores

#### Task

- Review PLDs
- Review cut score recommendations

#### **Action**

- Adopt PLDs
- Adopt Cut Scores



Tom Corbett, Governor | Ronald J. Tomalis, Secretary of Education

www.education.state.pa.us

# PERFORMANCE-LEVEL DESCRIPTORS

- Statements that describe the knowledge and skills expected at different performance levels with respect to the Pennsylvania Academic Content Standards as defined by the Assessment Anchors and Eligible Content
  - Provide guidelines to assess the level of student performance
  - Provide an indication of how demanding the standards should be
  - Provide a progression for how the standards should be implemented



Tom Corbett, Governor | Ronald J. Tomalis, Secretary of Education

www.education.state.pa.us

## SCALED SCORE CUTS AND IMPACT - READING

GRADE	BELOW BASIC-M	BASIC-M	PROFICIENT-M	ADVANCED-M
4	1075 - 1149 3.8%	1150 - 1274 32.3%	1275 - 1362 33.7%	1363 and Up 30.2%
5	1075 - 1149	1150 - 1274	1275 - 1390	1391and Up
	7.9%	30.6%	37.2%	24.3%
6	1075 - 1149	1150 - 1274	1275 - 1380	1381 and Up
	10.1%	33.7%	37.8%	18.4%
7	1075 - 1149	1150 - 1274	1275 - 1384	1385 and Up
	11.7%	37.7%	36.9%	13.7%
8	1050 - 1149	1150 - 1274	1275 - 1398	1399 and Up
	13.9%	40.0%	36.3%	9.8%
11	1000 - 1149 17.4%	1150 - 1274 37.1%	1275 - 1432 40.2%	1433 and Up 5.3%



Tom Corbett, Governor | Ronald J. Tomalis, Secretary of Education

www.education.state.pa.us

### SCALED SCORE CUTS AND IMPACT - SCIENCE

GRADE	BELOW BASIC-M	BASIC-M	PROFICIENT-M	ADVANCED-M
8	1050 - 1149	1150 - 1274	1275 - 1418	1419 and Up
	12.0%	40.1%	38.2%	9.7%
11	1100 - 1149	1150 - 1274	1275 - 1400	1401 and Up
	5.8%	47.6%	40.8%	5.8%




Tom Corbett, Governor | Ronald J. Tomalis, Secretary of Education

www.education.state.pa.us

# PERFORMANCE LEVEL SETTING

# Performance Standards (i.e., PLDs)



**Cut Scores** 



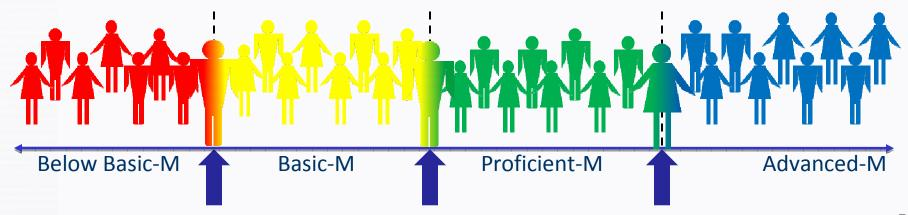
Tom Corbett, Governor | Ronald J. Tomalis, Secretary of Education

www.education.state.pa.us

# **METHODOLOGY**

## Ordered Item Booklet Angoff (Yes-No) Method

- Reviewed by National Technical Advisory Committee
- Hybrid of Item Mapping and Angoff Procedures
- Focuses on Items
- Utilizes concept of "Borderline Student"





Tom Corbett, Governor | Ronald J. Tomalis, Secretary of Education

www.education.state.pa.us

# **PANELISTS**

#### General and Special Education Representatives:

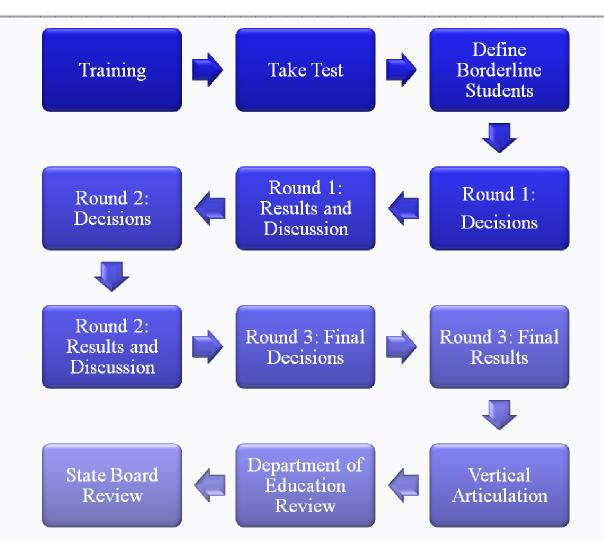
- Range of teaching experience
  - Median years of teaching ~ 15 years
- Knowledge and expertise of the reading and/or science content area
- Diverse demographics



Tom Corbett, Governor | Ronald J. Tomalis, Secretary of Education

www.education.state.pa.us

# **PROCESS**





Tom Corbett, Governor | Ronald J. Tomalis, Secretary of Education

www.education.state.pa.us

# SCALED SCORE CUTS FOR APPROVAL

TEST	BELOW BASIC-M	BASIC-M	PROFICIENT-M	ADVANCED-M
Reading 4	1075 – 1149	1150 - 1274	1275 – 1362	1363 and Up
Reading 5	1075 - 1149	1150 - 1274	1275 - 1390	1391 and Up
Reading 6	1075 - 1149	1150 - 1274	1275 - 1380	1381 and Up
Reading 7	1075 - 1149	1150 - 1274	1275 - 1384	1385 and Up
Reading 8	1050 – 1149	1150 - 1274	1275 - 1398	1399 and Up
Reading 11	1000 - 1149	1150 - 1274	1275 - 1432	1433 and Up
Science 8	1050 - 1149	1150 - 1274	1275 - 1418	1419 and Up
Science 11	1100 - 1149	1150 - 1274	1275 - 1400	1401 and Up



Tom Corbett, Governor | Ronald J. Tomalis, Secretary of Education

www.education.state.pa.us

# RECOMMENDATIONS

**Adopt Performance Level Descriptors** 

PSSA-M Reading Grades 4, 5, 6, 7, 8 and 11

PSSA-M Science Grades 8 and 11

**Adopt Cut Scores** 

PSSA-M Reading Grades 4, 5, 6, 7, 8 and 11

PSSA-M Science Grades 8 and 11